







Clinical Image

Exclusive Image Gallery on Human Spinal Cord Regeneration

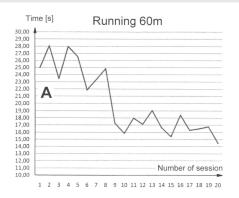
Giselher Schalow*

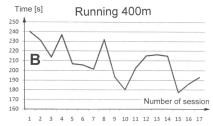
MD,PhD, Untere Kirchmatte 6, CH-6207 Nottwil, Switzerland

Received: 22 May, 2019 Accepted: 15 June, 2019 Published: 16 June, 2019

*Corresponding author: Giselher Schalow, Professor, Untere Kirchmatte 6, CH-6207 Nottwil, Switzerland, E-mail: g_schalow@hotmail.com

https://www.peertechz.com





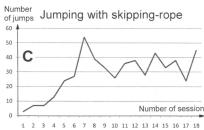


Figure 20: Improvement of times for running 60 and 400m (A,B) and increase of jumps with a skipping-rope per single session (C) in relation to on-going therapy sessions. Therapy period = second half of 2006 (Next PDF No 160).

Copyright: © 2019 Schalow G. This is an open-access article distributed under the terms of the Creative Commons Attribution License, which permits unrestricted use, distribution, and reproduction in any medium, provided the original author and source are credited.

020